
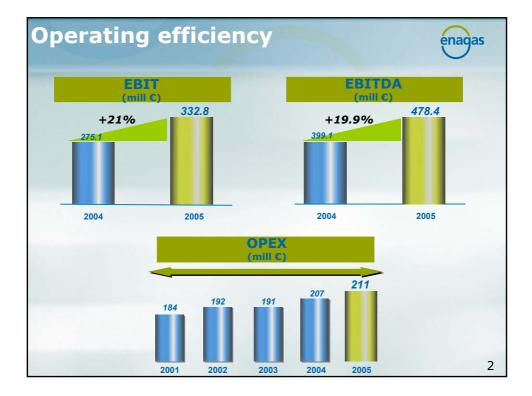


## Enagas Conference call-Webcast 4<sup>th</sup> Quarter and Full Year 2005 Results 17.00h CET

9th February, 2006

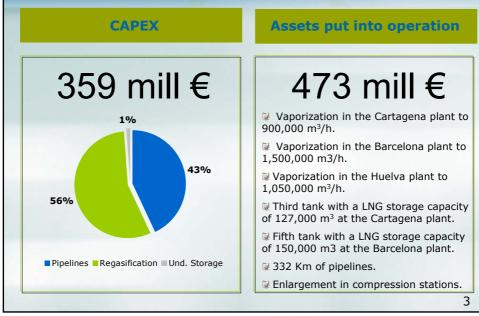


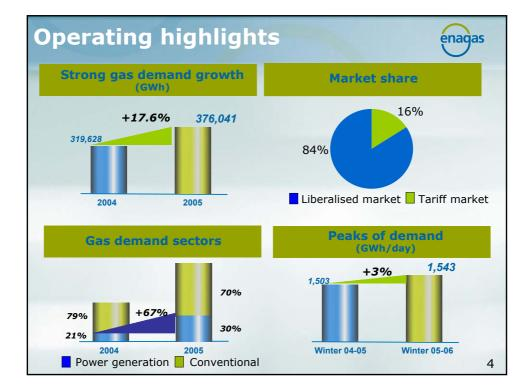
(Unaudited figures)			
Million €)	Jan-Dec 05	Jan-Dec 04	% 05-04
Net profit	191.0	158.1	+20.8%
Opex	210.7	206.9	+1.8%
CAPEX	358.7	462.9	
Assets into operation	473.2	489.1	
Net debt	1,546.6	1,421.0	
Net Debt/T.Assets	47.9%	45.8%	
Cost of debt	3.39%	2.98%	
GWh)			
Gas transported in the System	376.041	319.628	+17.6%

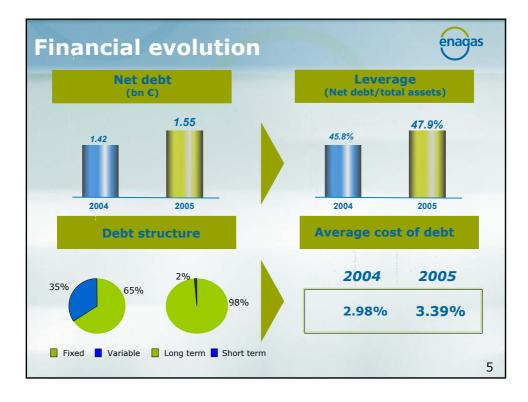


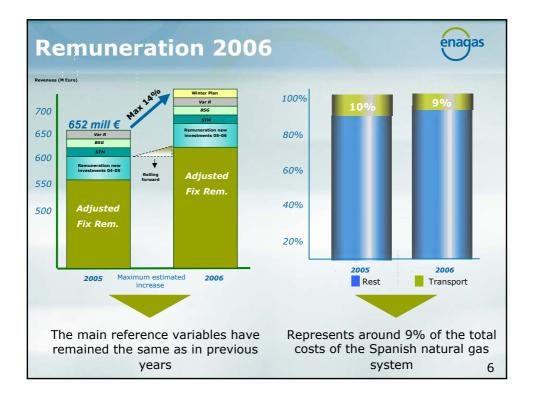
## 2005 investments




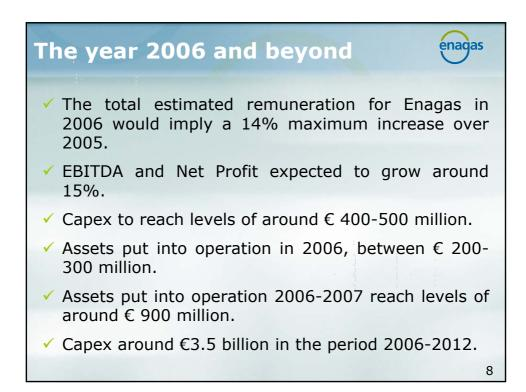












## Disclaimer



This document may contain market assumptions. different sourced information and forward-looking statements with respect to the financial condition. results of operations. business. strategy and the plans of Enagas SA. Such statements are based on a number of assumptions that could ultimately prove inaccurate. and are subject to a number of risk factors. including the ability to realize cost reductions and operating efficiencies without unduly disrupting business operations. environmental. regulatory considerations and gjanral economic and business conditions.

Enagas does not assume any obligation to update publicly any forward-looking statements. whether as a result of new information. future events or otherwise. Further information on factors which could affect the company's financial results is provided in documents filed by the company with the CNMV.

Any data contained herein for periods 2000 and earlier was prepared by using historical proforma results. Proforma financial data is unaudited and calculated applying company's accounting principles.

